

Critical metals for a cleaner future

## Australian Nickel Conference Presentation

October 2021

www.widgienickel.com.au



## **Important Notice & Disclaimer**

This presentation has been prepared by Widgie Nickel Limited ("WIN" or the "Company")) to assist in informing interested parties about the Company. It should not be considered as an offer or invitation to subscribe for or purchase any securities in the Company or as an inducement to make an offer or invitation with respect to securities in the Company. No agreement to subscribe for securities in the Company will be entered into on the basis of this presentation.

#### **Summary information**

This presentation may not be reproduced, redistributed or passed on, directly or indirectly, to any other person, or published, in whole or in part, for any purpose without the prior written approval of Widgie Nickel Limited. The material contained in this presentation is for information purposes only. This presentation is not an offer or invitation for subscription or purchase of, or a recommendation in relation to, securities in the Company and neither this presentation nor anything contained in it shall form the basis of any contract or commitment.

This presentation may not be distributed or released in the United States. Securities may not be offered or sold in the United States unless such securities are registered under the U.S. Securities Act of 1933, as amended ("U.S. Securities Act") or in a transaction exempt from, or not subject to, the registration requirements of the U.S. Securities Act and any other applicable securities laws. Each institution or person that reviews this presentation will be deemed to represent that each such institution or person is not in the United States.

The distribution of this presentation may be restricted by law. Persons who come into possession of this presentation should seek advice and observe any such restrictions. Any failure to comply with such restrictions may constitute a violation of applicable securities laws.

#### Not financial product advice

Reliance should not be placed on the information or opinions contained in this presentation. This presentation is for information purposes only and is not financial product or investment advice, nor a recommendation to acquire securities in the Company (or any interest in Company securities). It has been prepared without taking into account the objectives, financial situation or needs of individuals. Before making any investment decision, prospective investors should consider the appropriateness of the information having regard to their own objectives, financial situation and needs and seek legal and taxation advice appropriate to their jurisdiction.

#### Past performance

Past performance information given in this presentation is given for illustrative purposes only and should not be relied upon as an indication of (and gives no guidance as to) future performance.

#### Forward-looking information

This presentation contains certain forward-looking statements with respect to the operations and business of the Company and certain plans and objectives of the management of the Company. Forward looking statements include those containing such words as "anticipate", "estimates", "forecasts", "should", "could", "may", "intends", "will", "expects", "plans" or similar expressions. Such forward-looking statements are not guarantees of future performance and involve known and unknown risks, uncertainties, assumptions and other important factors, many of which are beyond the control of the Company. It is believed that the expectations reflected in these statements are reasonable but they may be affected by a range of variables and changes in underlying assumptions which could cause actual results or trends to differ materially. Widgie Nickel Limited does not make any representation or warranty as to the accuracy of such statements or assumptions.

#### No liability

This presentation has been prepared by Widgie Nickel Limited based on information currently available to it. No representation or warranty, express or implied, is made as to the fairness, accuracy, completeness or correctness of the information, opinions and conclusions contained in this presentation.

Recipients should carry out their own investigations and analysis of the Company and verify the accuracy, reliability and completeness of the information contained in this presentation or any other form of communication to which the recipient is permitted access in the course of evaluating any investment in the Company.

To the maximum extent permitted by law, none of Widgie Nickel Limited or its subsidiaries or affiliates or the directors, employees, agents, representatives or advisers of any such party, nor any other person accepts any liability for any loss arising from the use of or reliance on this presentation or its contents or otherwise arising in connection with it, including without limitation, any liability arising from fault or negligence on the part of Widgie Nickel Limited or its subsidiaries or affiliates or the directors, employees, agents, representatives or advisers of any such party.

#### **Financial data**

All figures in the presentation are Australian dollars (\$ or A\$) unless stated otherwise. A number of figures, amounts, percentages, estimates, calculations of value and fractions in this presentation are subject to the effect of rounding. Accordingly, the actual calculation of these figures may differ from the figures set out in this presentation.

#### Photographs and diagrams

Photographs and diagrams in the presentation are for illustration purposes only and should not be interpreted to mean that any person shown in them endorses this presentation or its contents or that the assets shown in them are owned by Widgie Nickel Limited. Diagrams and maps used in this presentation are illustrative only and may not be drawn to scale. Unless otherwise stated, all data contained in charts, graphs and tables is based on information available as at the date of this presentation.

#### **Compliance Statement**

The information in this presentation that relates to Exploration Results and estimates of Mineral Resources for the Mt Edwards Nickel Project has been extracted from the Company's Prospectus dated 19 August 2021, which is also available on the Company's website at <a href="http://www.widgienickel.com.au">www.widgienickel.com.au</a>

Widgie Nickel Limited confirms that it is not aware of any new information or data that materially affects the information included in the ASX market announcements listed above and, in the case of estimates of Mineral Resources, that all material assumptions and technical parameters underpinning the estimates in the relevant ASX market announcements continue to apply and have not materially changed. Widgie Nickel Limited confirms that the form and context in which the Competent Persons' findings are presented have not been materially modified from the relevant ASX market announcements.





Critical metals for a cleaner future

## **Widgie Nickel Overview**



## **Investment Highlights**





100% owned Mt Edwards Project – ~240km<sup>2</sup> tenements covering the highly prospective Widgiemooltha Dome



Strategically positioned next to major infrastructure (road, rail, energy & water) & processing hubs



Significant Mineral Resources 10.22Mt at 1.60% Ni for 162.56kt of Nickel across 11 deposits on granted Mining Leases



Experienced & dedicated team with relevant nickel exploration and production track record



~31k Ni tonnes mined across 4 mines 1980 to 2008 – limited exploration undertaken since due to fragmented ownership, providing significant exploration / resource extension upside



Presence of copper, cobalt & PGM confirmed potential to capture additional value from byproduct credits



Located 80km south of Kalgoorlie, Western Australia - a globally attractive mining jurisdiction



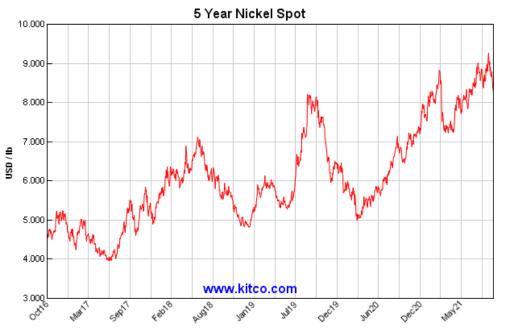
Excellent exposure to the EV and decarbonisation thematic – providing Critical metals for a cleaner future



# Widgie Nickel – Strategy

### Aiming to be production ready for end of 2023

- > Aiming to be production ready in 2 years, and well funded with circa \$23.7 million post listing
  - Project has been significantly advanced within Neometals
  - Undertake work programs designed to increase resource size & confidence of existing resources and commence development studies
  - Commence further exploration with a goal to discover more mineralisation to increase endowment
- > Seek to quantity the Co, Cu, Pd, Pt and Au added potential by-product value within resources for the first time.
- > Nickel sentiment is improving
  - All coinciding with a nickel price at 5yr high, but still way off all time high
- > Market dynamics attractive and investment returning to the sector
  - Expansion at BHP-Leinster Nickel, Major Additions to BHP Kwinana refinery aiming to produce Ni Sulphate, Restart of Kambalda concentrator (Mar 22)
  - BHP Offtake Deal with Tesla
  - All cash bid by BHP/Competing offer from Wyloo for Noront
  - IGO discussions with Western Areas- consolidation theme emerging



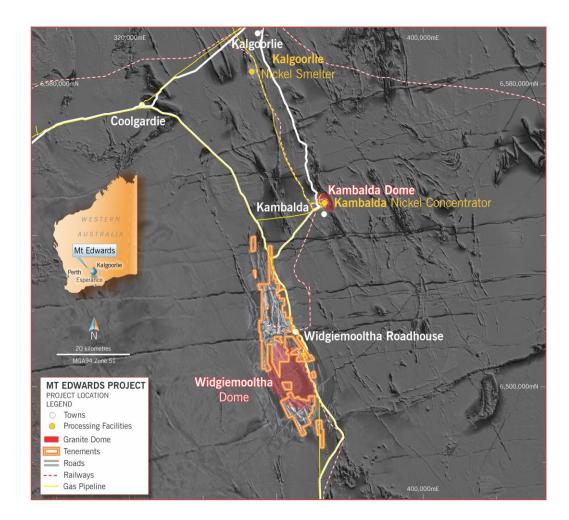


# Value Proposition – Widgie Nickel

### Tier one jurisdiction and infrastructure support focus on returning Mt Edwards to production

## Widgie presents investors with a compelling opportunity to gain exposure to the clean energy future

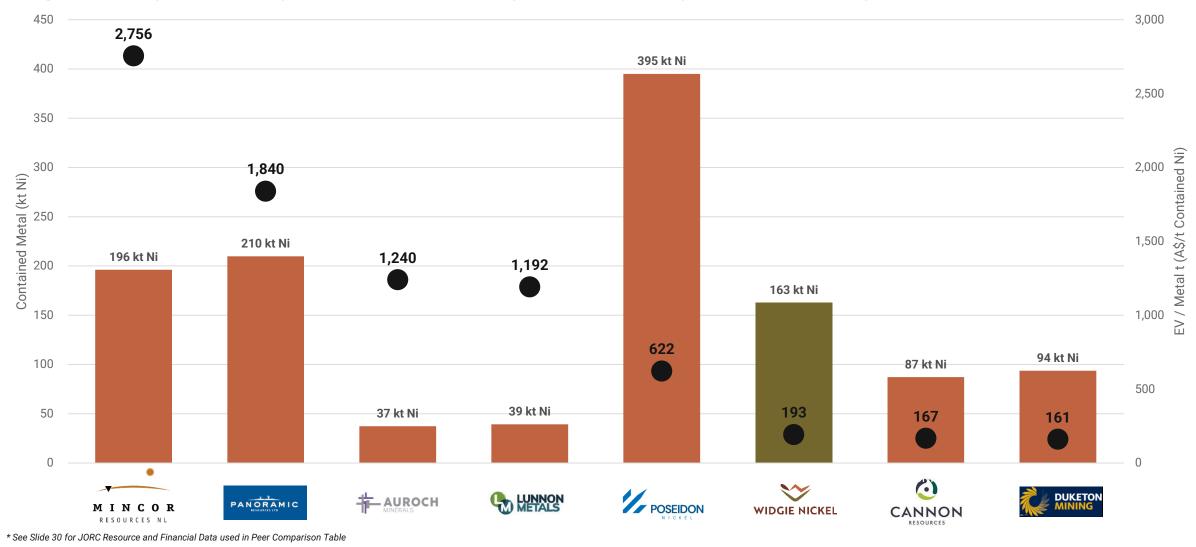
- > Ability to leverage off a large nickel sulphide resource base in a globally significant nickel district
  - 10.2Mt at 1.60% Ni for 162.6kt of Ni
- > 4 historical mines and 11 Mineral Resources on granted mining leases
- > Proximal to significant infrastructure;
  - Located 80km south of Kalgoorlie, 45km via sealed road to the Kambalda Nickel Concentrator
  - Project accessed directly via sealed roads with proximal rail, energy and water infrastructure
- > Significant value in historical database
- > Significant resource extension and exploration upside potential:
  - Brownfields resource extension drilling across 11 known deposits
  - Greenfields 40 high priority targets, prospective ground adjoining Mincor's Cassini Mine
- > Confirmed presence of Cu/Co/PGM's
  - Infill drilling to quantify by-product credits for 6 deposits
  - Less than 10% of the 140,000 historical assays includes PGM's No Cu, Co, Au assays





# Widgie Nickel – Nickel Sulphide Peer Comparison

Widgie's Enterprise Value per Nickel tonne compares favourably with ASX listed peers





## **Board and Management**

### Experienced & dedicated team with relevant nickel exploration and production track record



Andrew Parker Non-Executive Chair Corporate / Legal

Andrew holds a Bachelor of Laws (LLB) degree from the University of Western Australia and has significant experience in the resource s industry involving corporate advisory, strategic consultancy and capital raisings.

Mr Parker previously held various senior management roles including, Director of Stadia Capital and co-founder of Trident Capital Pty Ltd, a corporate advisory and venture capital firm where he held the position of Managing Director until 2008.

He has held senior legal roles, such as General Counsel of previously ASX listed B Digital Ltd, Senior Associate of Price Sierakowski and Senior Associate of Summers Partners.

Mr Parker has held Board positions with a number of ASX listed companies and is currently a Non-Executive Director of Boab Metals Ltd (ASX: BML).



Steve Norregaard

#### Managing Director and CEO Mining Engineer

Steve is an experienced resources industry executive, company director, and mining engineer with over 25 years' experience in executive and operational roles.

He has worked in mine contracting as well as for mine owners, in both open cut and underground operations, exploiting commodities including nickel, gold, base metals and coal.

Having held senior management positions for both ASX and TSX listed companies he has worked within Australia, Canada and South-East Asia.

Most recently, Steve was Director of Operations for Westgold Resources Ltd (ASX:WGX). He has previously held the position of Managing Director at ASX listed companies: Red 5 Limited and Tectonic Resources Limited.



### **Felicity Repacholi-Muir** Non-Executive Director *Geologist* Felicity is a broad-based professional

geologist with 19 years of experience as a geologist, manager and consultant within the field of mineral exploration and resource development.

Felicity has experience in a range of mineral commodities and has been part of the exploration team responsible for the discovery and delineation of several economic orebodies.

She was a Founding Non-Executive Director of Whitestar Resources Ltd (ASX:WSR) and is currently a Non-Executive Director of Indiana Resources Limited (ASX:IDA) and Recharge Metals Limited (which is undertaking an initial public offering).



Scott Perry Non-Executive Director *Process Engineer* Scott has over 20 years of experience in

commercial, mining and process engineering roles including over 10 years in executive roles with BHP Billiton Nickel West Pty Ltd.

Scott is currently a director of Process Engineering Australia Pty Ltd, an engineering, business development and commercial sales and marketing consulting business focused in the mining, industrial chemicals and agricultural sectors.

He is also a board member of Pollinators Inc, a member-based social enterprise which using a mix of earned revenue and grant funding achieves a social mission to grow thriving regional communities while remaining financially resilient



**Graeme Scott** Company Secretary / CFO *Corporate* 

Graeme is a fellow of the Association of Chartered Certified Accountants (UK) with more than 20 years' experience in professional and corporate roles in both Australia and the UK.

He has spent the last 16 years working in the resources sector in CFO, and dual CFO and Company Secretarial roles for both ASX and TSX listed companies.

Most recently, Graeme was CFO and Company Secretary of ASX listed Peak Resources Limited (ASX:PEK).



## **Widgie Capital Structure**

### Widgie is well funded to pursue development strategy

Company Overview	
Share on Issue	250.1 million
Current Share Price (4/10/21)	\$0.22
Market Cap (4/10/21)	\$54 million
IPO Price	\$0.20
Pro Forma cash at listing	\$23.7 million
Total Options on Issue	9.5 million





Residual nickel sulphide mineralisation in the southern wall of the 132N Open Pit.



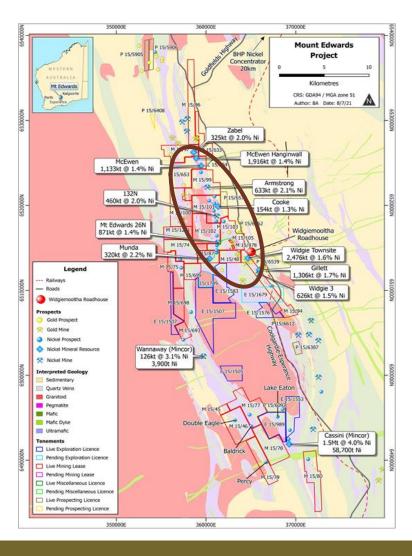
Armstrong Open Pit, facing north.



## **The Endowment**

### Widgie provides the 11 deposits the independent funding and management resources they deserve

	Indicated Inferred		Total Resources				
Deposit	Tonnes (kt)	Grade (% Ni)	Tonnes (kt)	Grade (% Ni)	Tonnes (kt)	Grade (% Ni)	Contained (t Ni)
Widgie 3			626	1.5	626	1.5	9,160
Gillett			1,306	1.7	1,306	1.7	22,500
Widgie Townsite	1,183	1.7	1,293	1.5	2,476	1.6	39,300
Munda			320	2.2	320	2.2	7,140
Mt Edwards 26N			871	1.4	871	1.4	12,400
132N	34	2.9	426	1.9	460	2	9,050
Cooke			154	1.3	154	1.3	2,000
Armstrong	526	2.1	107	2	633	2.1	13,200
McEwen			1,133	1.4	1,133	1.4	15,340
McEwen Hangingwall			1,916	1.4	1,916	1.4	26,110
Zabel	272	1.9	53	2	325	2	6,360
TOTAL	2,015	1.9	8,205	1.5	10,220	1.6	162,560



Note: Refer to Compliance Statement in Important Notice & Disclaimer and Slide 29



# **Mt Edwards Regional History**

### Historically produced 31,000 Nickel Tonnes across 4 mines from 1980 to 2008

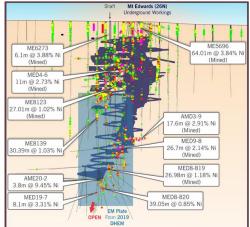
### **Prior to Neometals Acquisition**

- First significant Nickel discovery was Mt Edwards (26N) by INAL (International Nickel Australia Ltd) in November 1967
- > Historical Nickel production of 30,986 from four mines in the project area:
  - Mt Edwards 26N (WMC) 954,578t @ 2.72% Ni, 25,965t Ni
  - Widgie 3 (WMC) 82,661t @ 2.17% Ni, 1,794t Ni
  - 132N (WMC) 63,259t @ 2.93% Ni, 1,852t Ni
  - Armstrong (CM) 97,006t @ 1.42% Ni, 1,375t Ni
- > Consolidated Minerals acquired the Project in 2006, along with no further exploration
- Since 2008 there has been little systematic exploration resulting in significant knowledge and data loss

### **Neometals Acquisition (2018)**

- > Re-established a validated database
- Endowment has grown from 3.05Mt @1.6% for 48.2 Kt to JORC 2012 Compliant Mineral Resource of 10.2Mt grading 1.60% for 162.6kt contained nickel metal







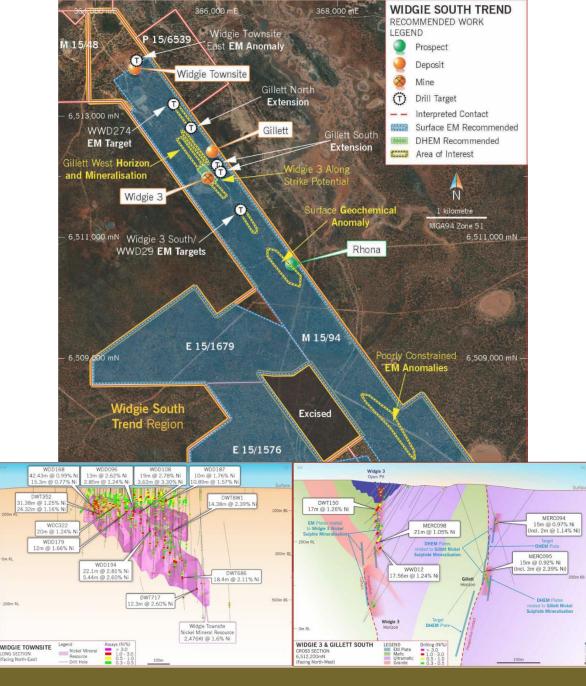




# Widgie South- Base Load

Widgie Townsite, Gillett and Widgie 3 comprises ~44% of the current Mt Edwards Mineral Resource

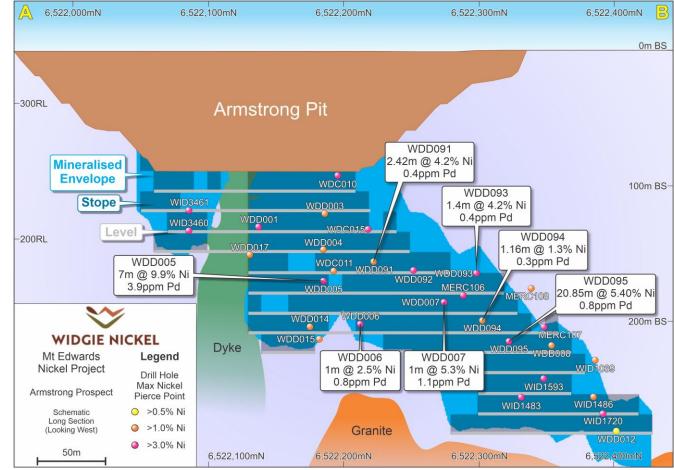
- > Widgie Townsite
  - > Mineral Resource of 2.48Mt @ 1.6% Ni for 39.3kt Ni
- > Widgie 3 & Gillett
  - > Mineral Resource of 1.93Mt @ 1.6% Ni for 31.7kt Ni
- > Located on Mining Lease M15/94, the Widgie South Trend is 4 km long.
- > Drilling highlights significant increases in mineralised strike extent at Gillett in the Widgie South Trend possible.
- > Further nickel sulphide targets identified on adjacent horizons with Down-Hole Electromagnetic surveys (DHEM) 2019, yet to be drilled.
- > Presents as standout opportunity with the potential to be accessed through the establishment of central infrastructure
- > Existing open pit at Widgie 3 reduces capital development costs and allows Widgie to efficiently establish multiple productions fronts, first ore ~300m east of Widgie 3 pit



## **Higher Grade Satellite - Armstrong**

### Rapid development timeframe possible

- Currently on care and maintenance and studies sufficiently advanced to be capable of being accelerated to production
- > Mineral Resource of 633kt @ 2.1% Ni for 13.2Kt Ni
- > Located on a granted mining lease
- > High grade massive ore component





# **Higher Grade Satellite – Munda**

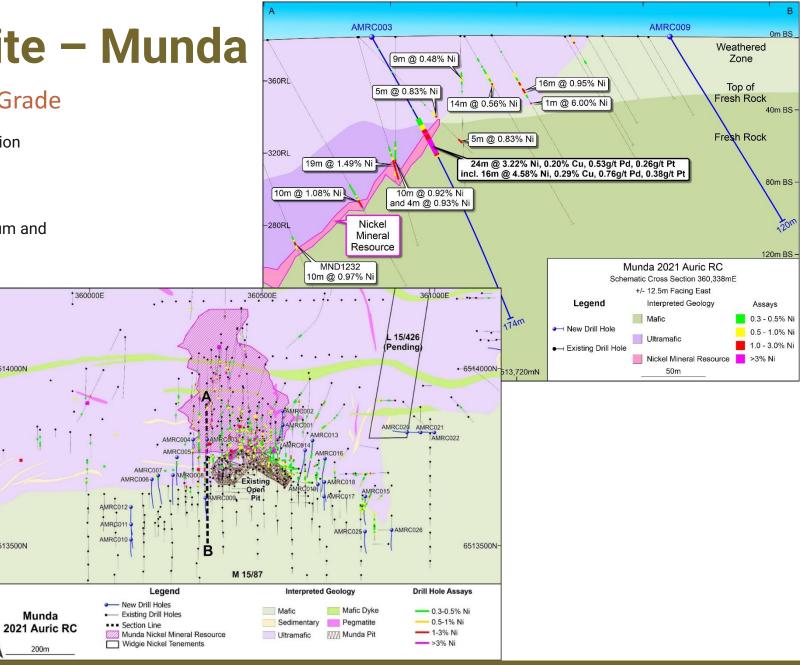
6514000N

6513500N

200m

### Untouched nickel mineralisation - High Grade

- Munda nickel mineralisation co-exists with gold mineralisation >
  - Recent gold drilling also intercepted nickel\*
  - 24m @ 3.22% Nickel, 0.20% Copper, 0.53 g/t Palladium and > 0.26 g/t Platinum from 52m;
- Small existing pit mined exclusively for gold 1980's. >
- 320,000t @ 2.25 Ni for 7.14Kt of Ni >
- Open at depth, High grade massive ore component
- Located on granted Mining lease )

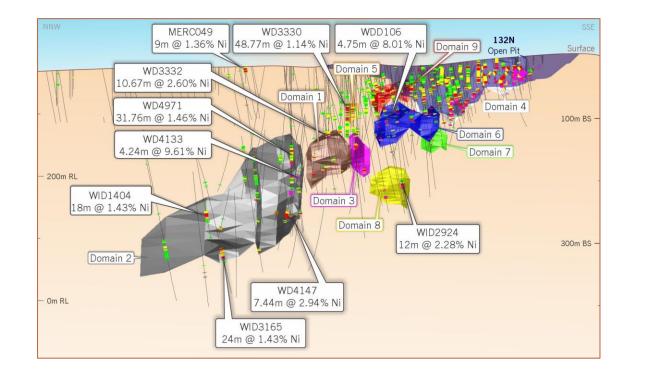




# Higher Grade Satellite - 132N

## Massive nickel in 132N pit wall

- > Pit dry, mineralisation readily accessible
- > Mineral Resource of 460kt @ 2.0% Ni for 9.05Kt Ni



- > Located on a granted mining lease
- > High grade massive ore component
- > Open at depth, shallow plunge (visa vi high Ni t/m)



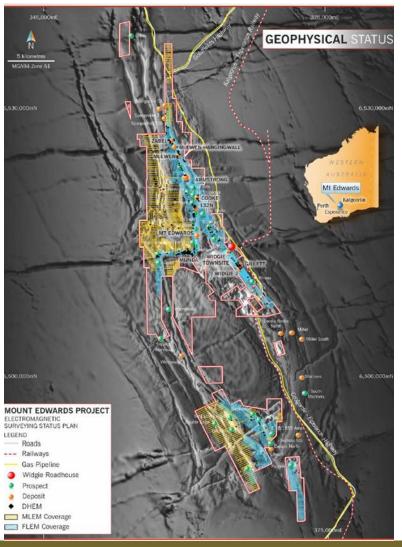
Residual nickel sulphide mineralisation in the southern wall of the 132N Open Pit.



# Widgiemooltha Regional Exploration

### Multiple High Priority Targets to be followed up upon listing

- Database review and regional prospectivity assessment compiled by industry leading, Newexco Exploration
- > Newexco report identified:
  - Numerous historical anomalies that remain untested
  - More than 40 walk-up drill targets
  - Gaps in historical geophysical test work improved technology and techniques presents new opportunities
- > Geophysics on underexplored western limb to commence in late October, immediately north of MCR's Location 1/Hartley discovery







# Metallurgy

### Conventional flowsheet in a proven nickel district

### **Conventional Testwork Flowsheet**

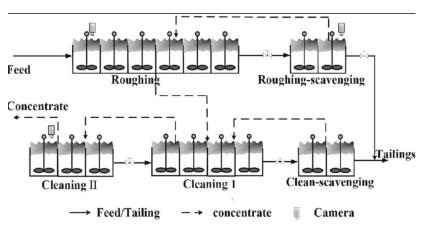
- Over 40 years of successful Ni concentrate production from mines around the Widgiemooltha dome (Mt Edwards historical production 1,190,000 tonnes at 2.6% Ni processed at Kambalda concentrator)
- Further confidence can be gained from recent testwork that demonstrates primary mineralisation from Armstrong 132N & Munda can be upgraded to saleable nickel concentrate – desired spec with PGM component upgrading and reporting to concentrate
  - Palladium price is up 10x since Mt Edwards last produced!
- > Additional metallurgical studies to be undertaken from infill drilling to increase confidence in the base and precious metal recoveries that will form part of economic evaluation

### Potential Value Add post listing;

- > Refresh agreement with BHP Kambalda Nickel Concentrator
- > Consider alternatives processing applicable to additional feedstock outside of current resources
  - Lower grade sulphide material (<1% incremental material)</li>
  - Oxide mineralisation (above fresh sulphide material)
- > Leaching

>

- Leaching technologies (ie low-cost Heap leach) potential to be considered. A new approach never explored appropriately
- Potential increased Ni payability (ore to nickel sulphate) and increased byproduct recoveries







## **Future Nickel Demand**

### Right commodity, right jurisdiction, right time...

### Australia is a Globally Significant Nickel Producer

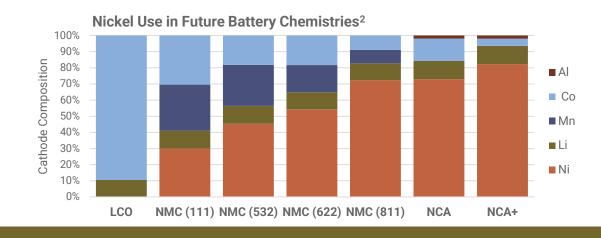
- Australia currently accounts for ~7% of global nickel production1 and for ~21% of known Reserves1
- > Tier 1 Jurisdiction with leading ESG credentials

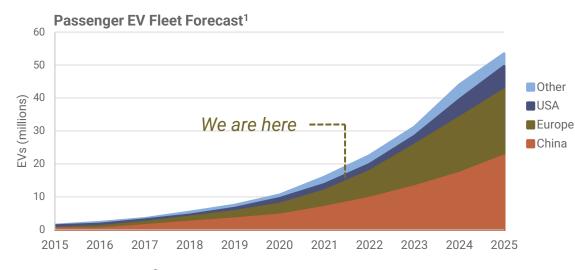
#### The Electric Vehicle Revolution has begun

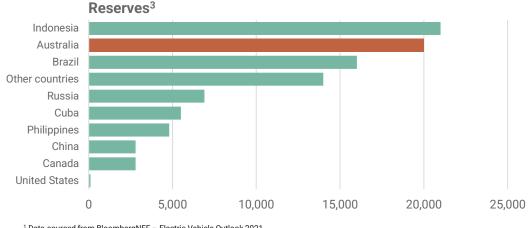
✨

WIDGIE NICKEL

- > EV production and uptake is at the beginning of the "S curve"
- > Preferred cathode chemistries are reliant on nickel = demand increase
  - Migrating from NMC 111 to NMC 811 (  $\uparrow$  nickel use /  $\downarrow$  cobalt use )
- Nickel sulphides have an economic advantage when producing nickel sulphate used in battery manufacturing – preferred source material for EVs







<sup>1</sup> Data sourced from BloombergNEF – Electric Vehicle Outlook 2021 <sup>2</sup> Data sourced from BloombergNEF <sup>3</sup> Data sourced from USGS Annual Nickel Publication, 2021 Edition

## **Environmental, Social and Governance**

### Widgie Nickel is determined to implement industry leading ESG standards

### Team

> Develop a positive culture that values clear communication, teamwork and respect

### **Exploration, Development & Production**

- > Implement best practice environmental standards for all onsite disturbances
- > A safety-first approach within Widgie's team and all onsite contractors
- > A commitment to embrace carbon neutral initiatives. Mains power/wind/solar evaluation
- > No processing onsite = no tailings storage
  - Negligible long term environmental liabilities
- > Simple mining operation with toll treatment options at nearby
  - Utilise installed capacity of existing processing infrastructure increased efficiency

### **Continuing Community Engagement**

> Giving back to the community – support local



The Local - Widgie Tavern





## **Investment Summary**

### Focussed strategy to deliver Mt Edwards back into production

### Widgie Nickel is:

- > Aiming to grow resource size and confidence in existing resources
- > Exploring to unveil more mineralization using geochemistry and geophysics
- > Advancing feasibility studies and permitting in preparation for low CO<sub>2</sub> footprint production.
- > Evaluating value add opportunities as they arise

### Upcoming news flow driven by clearly defined value drivers

- > Continuous drilling for 2 years planned
- > Leverage to forecast improvements in the outlook for Nickel
  - Particularly Australian produced Nickel Sulphide
- > Infill drilling to determine presence of material Cu, Co, Au and PGM's associated with Nickel Sulphide.
- > Economic studies to define a multi-mine plan to become a mid-tier nickel producer
- > Aiming to be production ready within 2 years in a rising nickel environment





## Widgie Nickel

Critical metals for a cleaner future

www.widgienickel.com.au

- M info@widgienickel.com
- +61 8 9322 1182
- Level 1, 1292 Hay Street, West Perth 6005 WA



Critical metals for a cleaner future

# Appendices

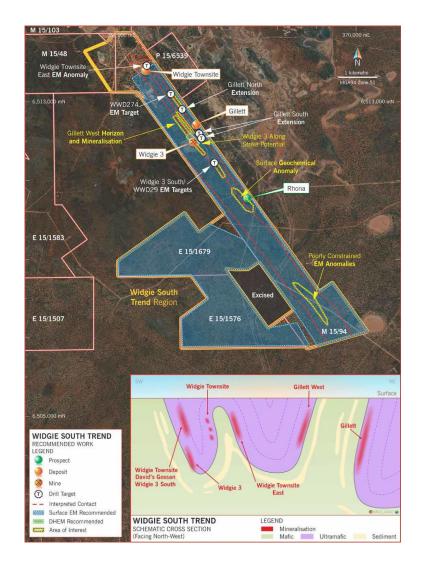




## **Widgie South Trend**

# Widgie Townsite, Gillet and Widgie 3 comprises ~44% of the current Mt Edwards Mineral Resource

- > Widgie South Trend includes the Widgie Townsite, Widgie 3 and Gillett deposits and the Gillett West, Rhona and Widgie 3 South prospects
- > Located on Mining Lease M15/94 south of the community of Widgiemooltha, the Widgie South Trend is 4 km long.
- > Drilling highlights significant increases in mineralised strike extent at Gillett in the Widgie South Trend with more readily achievable.
- > Further nickel sulphide targets identified on adjacent horizons with Down-Hole Electromagnetic surveys (DHEM) 2019, these are yet to be drilled.
- > Current existing resource of 4.4Mt @ 1.60% Ni for 71kt Ni tonnes
- > Presents as standout opportunity with the potential to be accessed through the establishment of central infrastructure
- > Existing open pit at Widgie 3 reduces capital development costs and allows Widgie to efficiently establish multiple productions fronts, first ore 300m east of Widgie 3 pit

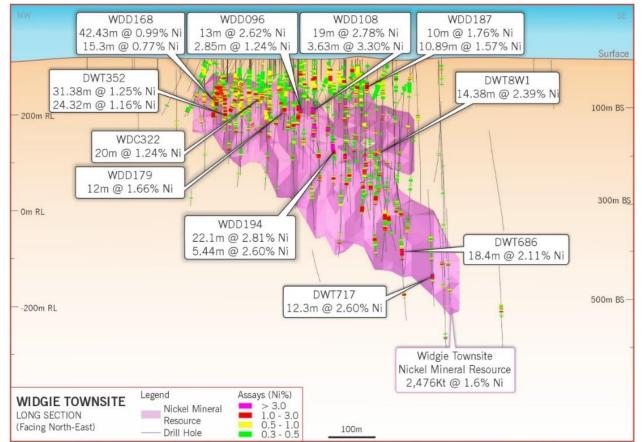




## Widgie Townsite

Largest unmined body of mineralisation identified - Adjacent conductors identified (Nth extent of Gillett potentially)



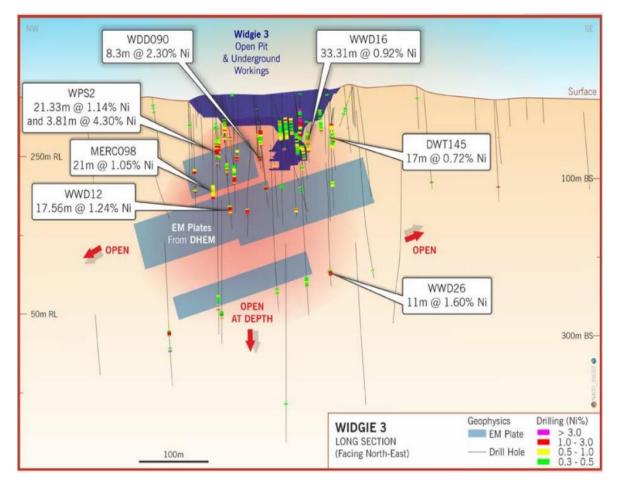




# Widgie 3

### Remnant mineralisation below pit – open at depth and 280m east to Gillett

### Open in both directions and down dip

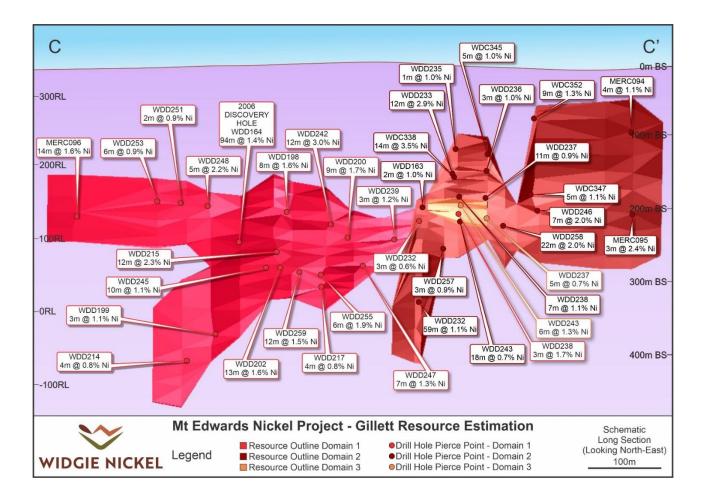






## Gillett

### Unmined since discovery in 2006. Significant scope to expand along strike & down dip

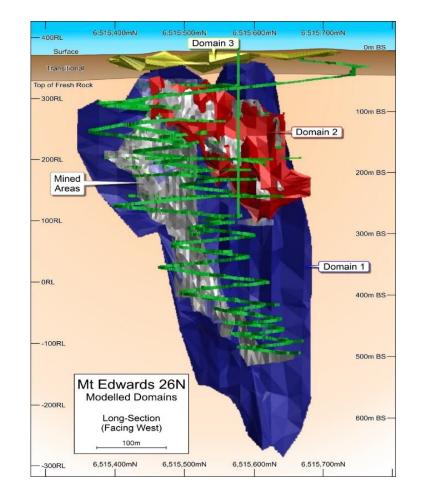





## Mt Edwards-26N

### Decline to ~500vm intact, unmined lower grade shoot accessible off decline

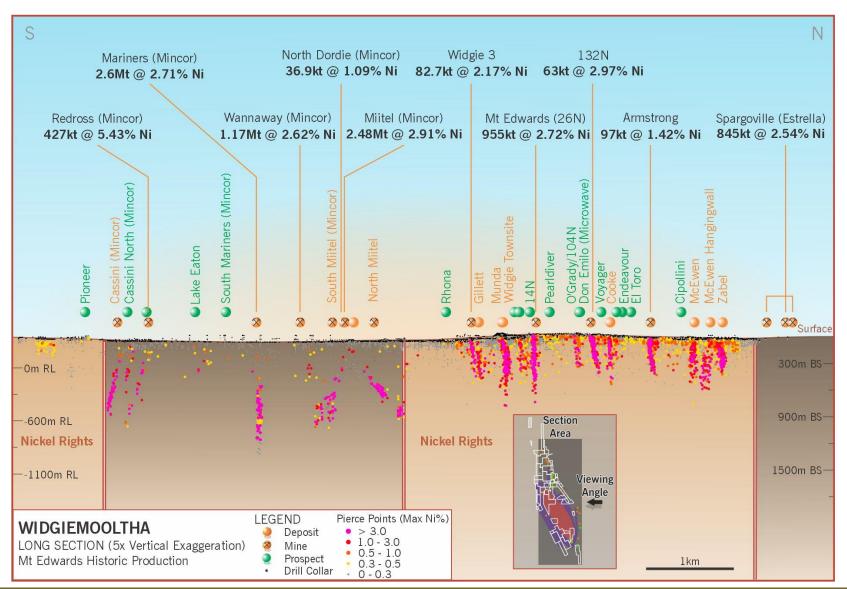








## **Geological Overview – Historical Production**





## **Mineral Resource Estimate**

### Mt Edwards Global Nickel Mineral Resource

#### **Compliance Statement**

Widgie Nickel has prepared the presentation materials based on information available to it at the time of preparation. No representation or warranty, express or implied, is made as to the fairness, accuracy or completeness of the information, opinions and conclusions contained in the meeting materials. To the maximum extent permitted by law, Neometals, its related bodies corporate (as that term is defined in the Corporations Act) and the officers, directors, employees, advisers and agents of those entities do not accept any responsibility or liability including, without limitation, any liability arising from fault or negligence on the part of any person, for any loss arising from the use of the presentation or its contents or otherwise arising in connection with it.

The information in this document that relates to Exploration Results and Mineral Resource estimates for the Mt Edwards Project was previously disclosed to ASX in the following Neometals announcements:

- 19 April 2018 titled "Mt Edwards Nickel Mineral Resource Estimate";
- 25 June 2018 titled "Mt Edwards Mineral Resource Over 120,000 Nickel Tonnes";
- · 13 November 2019 titled "Additional Nickel Mineral Resource At Mt Edwards";
- · 31 January 2020 titled "High-grade massive nickel sulphide at Mt Edwards";
- 16 April 2020 titled "Mt Edwards Nickel Armstrong Resource increases 60%";
- 26 May 2020 titled "Mt Edwards Nickel Gillett Resource increases 30%";
- 6 October 2020 titled "Mt Edwards Nickel Mineral Resource and Exploration Update";
- 23 December 2020 titled "Mt Edwards Nickel Zabel Mineral Resource Update";
- 9 April 2021 titled "Mt Edwards High Grade Palladium in Nickel Concentrate";
- 29 June 2021 titled "Mt Edwards McEwen Nickel Resources increase 45%";
- · 29 June 2021 titled "Mt Edwards Widgie Townsite Mineral Resource Update";
- 30 June 2021 titled "Mt Edwards 26 North Mineral Resources Increase 51%;
- 6 July 2021 titled "Mt Edwards Positive Float Test Work Results Continue"; and
- 7 July 2021 titled "Mt Edwards Review of Nickel Mineral Resources Complete".

Widgie Nickel confirms that it is not aware of any new information or data that materially affects the information included in these announcements and, in the case of Mineral Resource estimates, that all material assumptions and technical parameters underpinning the estimates in these announcements continue to apply and have not materially changed.

	Indicated Inferred		red	Total Resources			
Deposit	Tonnes (kt)	Grade (% Ni)	Tonnes (kt)	Grade (% Ni)	Tonnes (kt)	Grade (% Ni)	Contained (t Ni)
Widgie 3 <sup>3, 12</sup>			626	1.5	626	1.5	9,160
Gillett <sup>6</sup>			1,306	1.7	1,306	1.7	22,500
Widgie Townsite <sup>10</sup>	1,183	1.7	1,293	1.5	2,476	1.6	39,300
Munda <sup>4</sup>			320	2.2	320	2.2	7,140
Mt Edwards 26N <sup>11</sup>			871	1.4	871	1.4	12,400
132N <sup>7</sup>	34	2.9	426	1.9	460	2	9,050
Cooke <sup>2, 12</sup>			154	1.3	154	1.3	2,000
Armstrong <sup>5</sup>	526	2.1	107	2	633	2.1	13,200
McEwen <sup>9</sup>			1,133	1.4	1,133	1.4	15,340
McEwen Hangingwall <sup>9</sup>			1,916	1.4	1,916	1.4	26,110
Zabel <sup>8, 9</sup>	272	1.9	53	2	325	2	6,360
TOTAL	2,015	1.9	8,205	1.5	10,220	1.6	162,560

Mineral Resources quoted using a 1% Ni block cut-off grade, except Munda at 1.5% Ni. Small discrepancies may occur due to rounding.

- 2. Refer to Neometals' ASX announcement dated 19 April 2018 titled 'Mt Edwards JORC Code (2012 Edition) Mineral Resource 48,200 Nickel Tonnes'.
- 3. Refer to Neometals' ASX announcement dated 25 June 2018 titled 'Mt Edwards Project Mineral Resource Over 120,000 Nickel Tonnes'.
- Refer to Neometals' ASX announcement dated 13 November 2019 titled 'Additional Nickel Mineral Resource at Mt Edwards'.
- 5. Refer to Neometals' ASX announcement dated 16 April 2020 titled '60% Increase in Armstrong Mineral Resource'.
- Refer to Neometals' ASX announcement dated 26 May 2020 titled 'Increase in Mt Edwards Nickel Mineral Resource'.
  Refer to Neometals' ASX announcement dated 6 October 2020 titled '132 Nickel Mineral Resource and Exploration Update at Mt Edwards'.
- Refer to Neometals ASX announcement dated to October 2020 titled "Jabel Nickel Mineral Resource and exploration Update at Mt Edwards".
  Refer to Neometals ASX announcement dated 23 December 2020 titled "Zabel Nickel Mineral Resource Update at Mt Edwards".
- Refer to Neometals' ASX announcement dated 29 June 2021 tilted 'McEven Resources at Mt Edwards Increase 45% to 41.5kt Contained Nickel'.
- 10. Refer to Neometals' ASX announcement dated 29 June 2021 titled 'Updated Widgie Townsite Nickel Mineral Resources at Mt Edwards'.
- 11. Refer to Neometals' ASX announcement dated 30 June 2021 titled 'Updated 26 North Resources at Mt Edwards Increase by 51%'.
- 12. Refer to Neometals' ASX announcement dated 7 July 2021 titled 'Review of Nickel Mineral Resources as Mt Edwards Complete'.



## **Peer Comparison Data**

### JORC Resource and financial data used in peer comparisons

		Total Resources			
Company / Asset	Ownership (%)	Tonnes (kt)	Grade (% Ni)	Contained (kt Ni)	
Duketon Mining		8.3	1.1%	93.6	
Rosie <sup>1</sup>	100%	2.6	2.1%	53.7	
C21	100%	5.7	0.7%	39.9	
Auroch Minerals		1.9	1.9%	37.3	
Nepean <sup>4</sup>	80%	0.5	2.2%	10.4	
Saints <sup>2</sup>	100%	1.1	2.0%	21.0	
Leinster* JORC (2004) <sup>3</sup>	Earning 70%	0.4	1.4%	5.9	
Panoramic Resources		13.5	1.6%	209.9	
Savannah <sup>5</sup>	100%	13.5	1.6%	209.9	
Poseidon Nickel		44.1	0.9%	395.0	
Black Swan <sup>6</sup>	100%	30.7	0.6%	179.2	
Silver Swan <sup>7</sup>	100%	0.2	9.5%	16.1	
Maggie Hays <sup>8</sup>	100%	3.5	1.5%	52.1	
Mt Windarra <sup>9</sup>	100%	4.4	1.6%	71.4	
South Windarra* JORC (2004) <sup>10</sup>	100%	0.8	1.0%	7.6	
Cerberus* JORC (2004) <sup>10</sup>	100%	4.6	1.5%	68.6	
Lunnon Metals		1.2	3.2%	39.2	
85H <sup>11</sup>	100%	0.7	2.4%	16.7	
Foster South <sup>11</sup>	100%	0.3	4.7%	16.0	
Warren <sup>11</sup>	100%	0.2	3.1%	6.4	
Cannon Resources		4.8	1.8%	87.1	
Fisher East <sup>12</sup>	100%	4.2	1.9%	77.8	
Collurabbie <sup>12</sup>	100%	0.6	1.6%	9.3	
Mincor Resources (Combined) <sup>20</sup>	100%	5,203	3.8%	196.1	

	Financial Data					
Company / Asset	Market Cap (A\$M) <sup>19</sup>	<b>Cash</b> (A\$M)	<b>Debt</b> (A\$M)	Enterprise Value (A\$M)		
Duketon Mining <sup>13</sup>	46	31.0	0.0	15.0		
Auroch Minerals <sup>14</sup>	50.5	4.2	0.0	46.3		
Panoramic Resources <sup>15</sup>	369.2	24.0	60.0	386.2		
Poseidon Nickel <sup>16, 17</sup>	346.1	30.0	0.0	245.8		
Lunnon Metals <sup>18</sup>	83.3	14.0	0.0	46.7		
Cannon Resources <sup>12</sup>	19.3	5.3	0.0	14.6		
Mincor Resources <sup>20</sup>	619.9	109.5	30	540.4		
Widgie Nickel	55.0	23.7	0.0	31.3		

#### References

Note 1. Refer ASX announcement: DKM 4/3/2021 titled Increase to Nickel Equivalent Grade for Rosie Resource Note 2. Refer ASX announcement: MEP 4/5/2017 titled Maiden JORC Resource Estimate for Saints Nickel Deposit, Kalgoorlie Note 3. Refer ASX announcement: BRW 14/4/2008 titled Maiden Resource: 8,300 tonnes of nickel for the Horn deposit Note 4. Refer ASX announcement: FML 12/6/2007 titled Focus Minerals commences feasibility study on Nepean nickel project Note 5. Refer ASX announcement: PAN 22/7/2021 titled Savannah Project - 2021 Mineral Resource and Ore Reserve Statement Note 6, Refer ASX announcement: POS 4/8/2014 titled Poseidon announces Black Swan mineral resource Note 7. Refer ASX announcement: POS 5/8/2019 titled Silver Swan Resource Upgrade Note 8. Refer ASX announcement: POS 17/3/2015 titled 50% Increase in Indicated Resources at Lake Johnston Note 9. Refer ASX announcement: POS 7/11/2014 titled Revised Mt Windarra Mineral Resource Note 10. Refer ASX announcement: POS 1/12/2011 titled Resource Increase of 25% at Windarra Nickel Project Note 11. Refer ASX announcement: LM8 11/6/2021 titled Lunnon Metals Prospectus Note 12. Refer to Company website: CNR 26/5/2021 Cannon Resources Prospectus Note 13. Refer ASX announcement: DKM 22/7/2021 titled Quarterly Cashflow Report Note 14. Refer ASX announcement: AOU 30/7/2021 titled Quarterly Activities/Appendix 5B Cash Flow Report Note 15. Refer ASX announcement: PAN 28/7/2021 titled Quarterly Activities Report Note 16. Refer ASX announcement: POS 30/7/2021 titled Quarterly Cashflow Report Note 17. Refer ASX announcement: POS 2/8/2021 titled \$22M Placement to Drive Progress at Black Swan Note 18. Refer ASX announcement: LM8 7/7/2021 titled Quarterly Cashflow Report Note 19. Share price & market capitalisation at COB 4/10/2021 Note 20. Refer ASX announcement: MCR 9/7/2021 titled Presentation